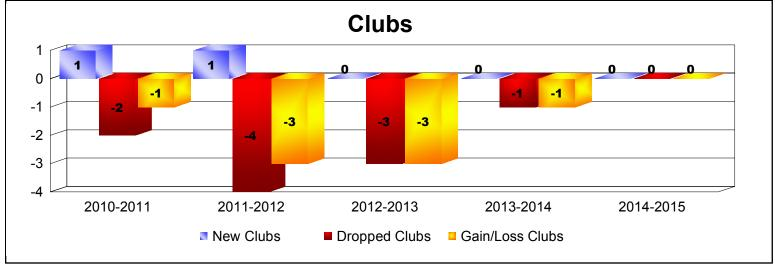
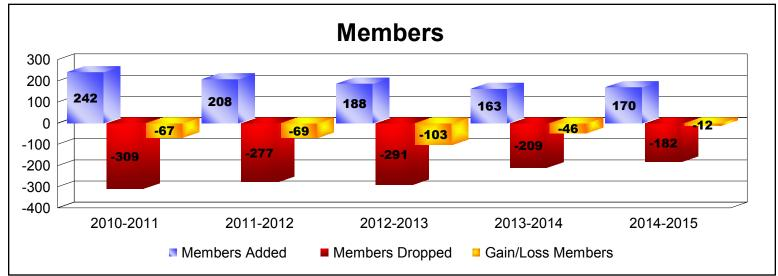
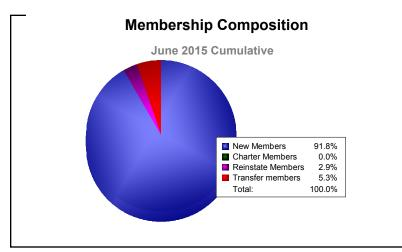
District 24 A

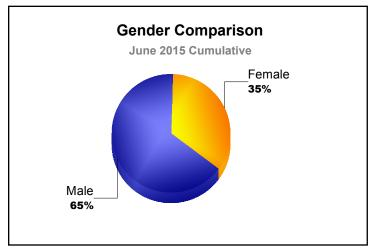
As of June 2015 Cumulative

| Year | New Clubs | Dropped Clubs | Gain/ Loss Clubs | New Members | Charter Members | Reinstate Members | Transfer Members | Total Member Added | Total Members Dropped | Gain/ Loss Members |
|-----------|--------------|------------------|------------------------|----------------|--------------------|----------------------|---------------------|--------------------------|-----------------------------|--------------------------|
| 2010-2011 | 1 | -2 | -1 | 192 | 28 | 9 | 13 | 242 | -309 | -67 |
| 2011-2012 | 1 | -4 | -3 | 166 | 20 | 12 | 10 | 208 | -277 | -69 |
| 2012-2013 | 0 | -3 | -3 | 145 | 1 | 11 | 31 | 188 | -291 | -103 |
| 2013-2014 | 0 | -1 | -1 | 141 | 1 | 6 | 15 | 163 | -209 | -46 |
| 2014-2015 | 0 | 0 | 0 | 156 | 0 | 5 | 9 | 170 | -182 | -12 |
| Average | 0 | -2 | -2 | 160 | 10 | 9 | 16 | 194 | -254 | -59 |









MBR0065 Page 1 of 1 7/23/2015 9:07:49AM